## MONTHLY MEMBERSHIP PROGRESS REPORT

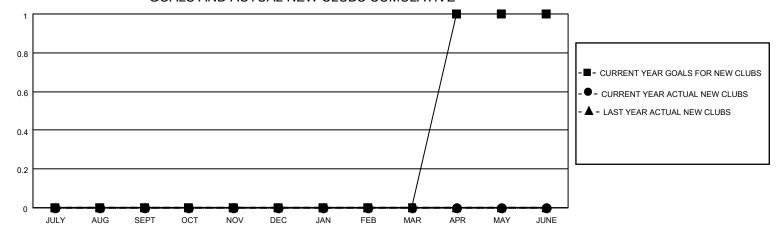
**LOCATION PRINCE EDWARD ISLAND** 

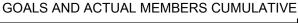
District N 1

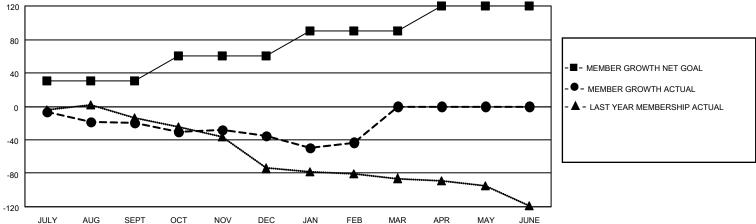
Results as of: 2/28/2023

Clubs				Members			
RESULTS FOR 2022-2023				RESULTS FOR 2022-2023			
QUARTER	NEW CLUB GOAL	NEW CLUBS	DROPPED CLUBS	QUARTER MEMB	ER GROWTH NET GOAL	MEMBER GROWTH ACTUAL	DROPPED MEMBERS ACTUAL (including transfers)
JULY/AUG/SEPT	0	0	1	JULY/AUG/SEPT	30	11	27
OCT/NOV/DEC	0	0	0	OCT/NOV/DEC	30	28	43
JAN/FEB/MAR	0	0	0	JAN/FEB/MAR	30	37	40
APR/MAY/JUNE	1	0	0	APR/MAY/JUNE	30	0	0

## GOALS AND ACTUAL NEW CLUBS CUMULATIVE







DROPPED CLUBS: 1		29 CLUBS OF 78 ADDED 1 OR MORE NEW MEMBERS	GENDER DISTRIBUTION		
		MORE NEW MEMBERS	MALE FEMALE	1,114 (71.64%) 440 (28.30%)	
DROPPED MEMBERS			NON BINARY PREFER NOT TO ANSWER	0 (0.00%)	
DECEASED	17		FREIER NOT TO ANSWER	1 (0.0070)	
CLUB CANCELLED	0	CLICK HERE FOR CUMULATIVE	TOTAL FAMILY UNIT MEMBERS 272  FAMILY MEMBERS PAYING HALF DUES 139		
OTHER	93	MEMBERSHIP DATA			
TOTAL	110				